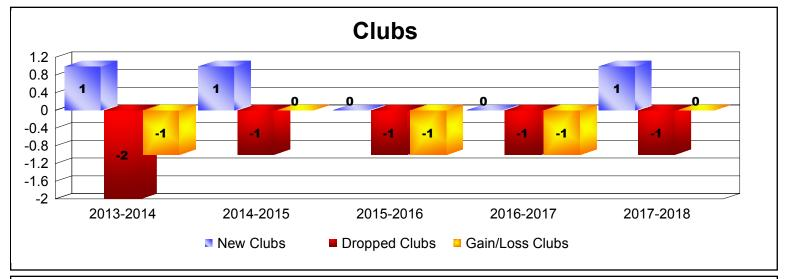
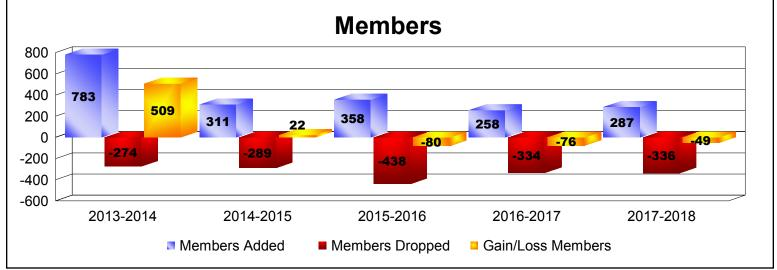
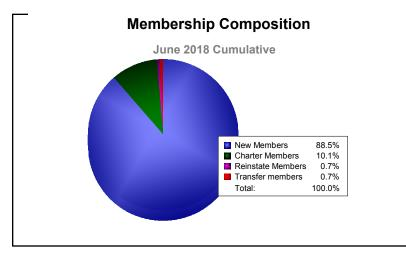
District 333 A

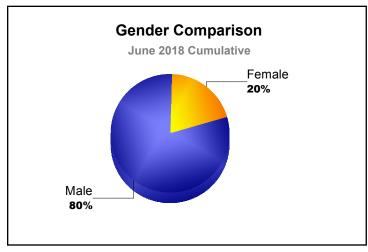
As of June 2018 Cumulative

Year	New Clubs	Dropped Clubs	Gain/ Loss Clubs	New Members	Charter Members	Reinstate Members	Transfer Members	Total Member Added	Total Members Dropped	Gain/ Loss Members
2013-2014	1	-2	-1	757	20	4	2	783	-274	509
2014-2015	1	-1	0	238	20	2	51	311	-289	22
2015-2016	0	-1	-1	345	10	2	1	358	-438	-80
2016-2017	0	-1	-1	240	0	15	3	258	-334	-76
2017-2018	1	-1	0	254	29	2	2	287	-336	-49
Average	1	-1	-1	367	16	5	12	399	-334	65









MBR0065 Page 1 of 1 8/27/2018 9:23:43AM